# ZANEEN.

# **GROOVE ROUND TRIMLESS**

A35654	-	-	-	-
base number	LED	Color	Finishes	Ceiling
	Dimming	Temperature	(Diamond)	Thickness

1.To build a product code in our configurator select the specify button on the base model # product page

2. To build a manual product code on this datasheet choose from the options listed below in blue font and add the suffix to the base model #

#### **GENERAL**

Series: Groove	
Subseries: Groove Round	
Brand: Prolicht	
Division: Architectural	
Mounting Type: Trimless	
Mounting Location: Ceiling	
Subcategory: Profile	

Division. Architecturat
Mounting Type: Trimless
Mounting Location: Ceiling
Subcategory: Profile
PHYSICAL
Shape: Oblong
Length (mm): 950
Length (in): 37 <sup>3</sup> / <sub>8</sub>
Width (mm): 75
Width (in): 2 15/16
Height (mm): 135
Height (in): 5 1/16
Ceiling Thickness (mm): 10 / 12.5 / 15
Ceiling Thickness (in): 3/8 or 1/2 or 9/16
Min. Recessing Depth (mm): 170
Min. Recessing Depth (in): 6 11/16
Light Distribution: Direct
Weight (kg): 4.115
Weight (lbs): 9.1
Installation Requirement: Ceiling Thickness: 10mm / 12mm / 15mm

#### Fixture Material: Aluminum

Lamp Type: LED (Zhaga Standard)

Diffuser: PMMA - Opal

Cut-out Measurements: 968mm / 38 1/8" x 92mm / 3 5/8" Upon Request: Unique Sizes Unique Ceiling Thickness

Fixture Finish: SSR / BKV / CWI / CRY / HAB / LAG / UFT / ITA / RUA / RUR /  $\verb|MIC/FTG/MYG/TWT/LOD/PUS/FRO/FUP/KIA/POP/BLS/SPG/|$ MEY / GOH / GUM / CHC / COM / ABZ / JAG / OBR / MOS / ROR

Input Wattage (W): 15.2		
Total Output Wattage (W): 12 / 11.1 (3500K)		
Dimming: 0-10V Dimming / Phase Dimming (120Vac Only)		
Driver Included: Yes		
Driver Location: Integrated		
Driver Type: Constant Current - 120 / 277Vac		
Driver Class: Class 2		
Input Voltage (V): 120 - 277		
Constant Current (MA): 350 / 375 (3500K)		

### LED

Color Temperature (°K): 3000 / 3500 / 4000
Max. Delivered Lumen (lm): 1030 / 1058 / 1080
CRI: >90 CRI
Lamp Life (hrs): 50000
Upon Request: Special Color Temperature RGB-W Tunable White CRI (no minimum qty) price increase + longer lead time

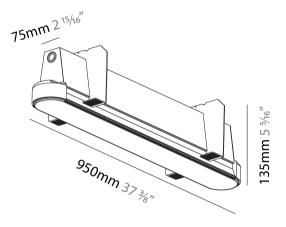
### OPTICAL

#### **RATINGS AND CERTIFICATIONS**

Certified By: Certified for North American Standards





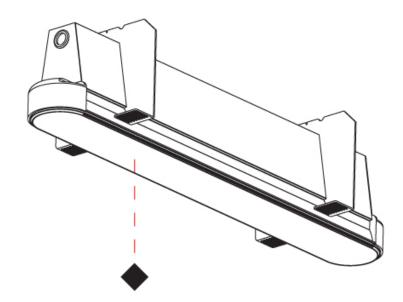






A35654-

PROJECT	_
YPE	
PECIFIER	_
QUANTITY	-
DATE	-





# ZANEEN.

# **GROOVE ROUND TRIMLESS**

A35655	-	-	-	-
base number	LED	Color	Finishes	Ceiling
	Dimming	Temperature		Thickness

1.To build a product code in our configurator select the specify button on the base model # product page

2. To build a manual product code on this datasheet choose from the options listed below in blue font and add the suffix to the base model #

#### **GENERAL**

Series: Groove	
Subseries: Groove Round	
Brand: Prolicht	
Division: Architectural	
Mounting Type: Trimless	
Mounting Location: Ceiling	
Subcategory: Profile	

Mounting Type: Trimless  Mounting Location: Ceiling  Subcategory: Profile  PHYSICAL  Shape: Oblong  Length (mm): 1230  Length (in): 48 $\frac{7}{16}$ Width (mm): 75  Width (in): 2 $\frac{15}{16}$ Height (mm): 135  Height (in): 5 $\frac{5}{16}$ Ceiling Thickness (mm): 10 / 12.5 / 15  Ceiling Thickness (in): 3/8 or 1/2 or 9/16  Min. Recessing Depth (mm): 170  Min. Recessing Depth (in): 6 $\frac{11}{16}$ Light Distribution: Direct  Weight (kg): 5.033  Weight (lbs): 11.07  Installation Requirement: Ceiling Thickness: 10mm / 12mm / 15mm	
Subcategory: Profile  PHYSICAL  Shape: Oblong  Length (mm): 1230  Length (in): 48 $\frac{7}{16}$ Width (mm): 75  Width (in): 2 $\frac{15}{7}$ Height (mm): 135  Height (in): 5 $\frac{5}{7}$ Ceiling Thickness (mm): 10 / 12.5 / 15  Ceiling Thickness (in): 3/8 or 1/2 or 9/16  Min. Recessing Depth (mm): 170  Min. Recessing Depth (in): 6 $\frac{11}{7}$ Light Distribution: Direct  Weight (kg): 5.033  Weight (lbs): 11.07	Mounting Type: Trimless
PHYSICAL  Shape: Oblong  Length (mm): 1230  Length (in): 48 $\frac{7}{16}$ Width (mm): 75  Width (in): 2 $\frac{15}{7}$ Height (mm): 135  Height (in): 5 $\frac{5}{7}$ Ceiling Thickness (mm): 10 / 12.5 / 15  Ceiling Thickness (in): 3/8 or 1/2 or 9/16  Min. Recessing Depth (mm): 170  Min. Recessing Depth (in): 6 $\frac{17}{16}$ Light Distribution: Direct  Weight (kg): 5.033  Weight (lbs): 11.07	Mounting Location: Ceiling
Shape: Oblong  Length (mm): 1230  Length (in): 48 ${}^{7}\!\!{}_{16}$ Width (mm): 75  Width (in): 2 ${}^{15}\!\!{}_{16}$ Height (mm): 135  Height (in): 5 ${}^{5}\!\!{}_{16}$ Ceiling Thickness (mm): 10 / 12.5 / 15  Ceiling Thickness (in): 3/8 or 1/2 or 9/16  Min. Recessing Depth (mm): 170  Min. Recessing Depth (in): 6 ${}^{11}\!\!{}_{16}$ Light Distribution: Direct  Weight (kg): 5.033  Weight (lbs): 11.07	Subcategory: Profile
Length (mm): 1230  Length (in): $48^{7}/_{16}$ Width (mm): 75  Width (in): $2^{15}/_{16}$ Height (inm): 135  Height (in): $5^{5}/_{16}$ Ceiling Thickness (mm): $10 / 12.5 / 15$ Ceiling Thickness (in): $3/8$ or $1/2$ or $9/16$ Min. Recessing Depth (mm): $170$ Min. Recessing Depth (in): $6^{13}/_{16}$ Light Distribution: Direct  Weight (kg): $5.033$ Weight (lbs): $11.07$	PHYSICAL
Length (in): $48 \frac{7}{16}$ Width (mm): 75 Width (in): $2^{15}/_{16}$ Height (mm): 135 Height (in): $5^{5}/_{16}$ Ceiling Thickness (mm): $10 / 12.5 / 15$ Ceiling Thickness (in): $3/8$ or $1/2$ or $9/16$ Min. Recessing Depth (mm): $170$ Min. Recessing Depth (in): $6^{13}/_{16}$ Light Distribution: Direct Weight (kg): $5.033$ Weight (lbs): $11.07$	Shape: Oblong
Width (mm): 75  Width (in): 2 <sup>15</sup> / <sub>16</sub> Height (mm): 135  Height (in): 5 <sup>5</sup> / <sub>16</sub> Ceiling Thickness (mm): 10 / 12.5 / 15  Ceiling Thickness (in): 3/8 or 1/2 or 9/16  Min. Recessing Depth (mm): 170  Min. Recessing Depth (in): 6 <sup>11</sup> / <sub>16</sub> Light Distribution: Direct  Weight (kg): 5.033  Weight (lbs): 11.07	Length (mm): 1230
Width (in): 2 <sup>15</sup> / <sub>16</sub> Height (mm): 135 Height (in): 5 <sup>5</sup> / <sub>16</sub> Ceiling Thickness (mm): 10 / 12.5 / 15 Ceiling Thickness (in): 3/8 or 1/2 or 9/16 Min. Recessing Depth (mm): 170 Min. Recessing Depth (in): 6 <sup>11</sup> / <sub>16</sub> Light Distribution: Direct Weight (kg): 5.033 Weight (lbs): 11.07	Length (in): 48 <sup>7</sup> / <sub>16</sub>
Height (mm): 135 Height (in): $5^{5}/_{16}$ Ceiling Thickness (mm): $10 / 12.5 / 15$ Ceiling Thickness (in): $3/8$ or $1/2$ or $9/16$ Min. Recessing Depth (mm): $170$ Min. Recessing Depth (in): $6^{11}/_{16}$ Light Distribution: Direct Weight (kg): $5.033$ Weight (lbs): $11.07$	Width (mm): 75
Height (in): $5\frac{5}{16}$ Ceiling Thickness (mm): $10 / 12.5 / 15$ Ceiling Thickness (in): $3/8$ or $1/2$ or $9/16$ Min. Recessing Depth (mm): $170$ Min. Recessing Depth (in): $6\frac{11}{16}$ Light Distribution: Direct Weight (kg): $5.033$ Weight (lbs): $11.07$	Width (in): 2 <sup>15</sup> / <sub>16</sub>
Ceiling Thickness (mm): 10 / 12.5 / 15 Ceiling Thickness (in): 3/8 or 1/2 or 9/16 Min. Recessing Depth (mm): 170 Min. Recessing Depth (in): 6 11/16 Light Distribution: Direct Weight (kg): 5.033 Weight (lbs): 11.07	Height (mm): 135
Ceiling Thickness (in): 3/8 or 1/2 or 9/16  Min. Recessing Depth (mm): 170  Min. Recessing Depth (in): 6 11/16  Light Distribution: Direct  Weight (kg): 5.033  Weight (lbs): 11.07	Height (in): $5\frac{5}{16}$
Min. Recessing Depth (mm): 170  Min. Recessing Depth (in): 6 11/16  Light Distribution: Direct  Weight (kg): 5.033  Weight (lbs): 11.07	Ceiling Thickness (mm): 10 / 12.5 / 15
Min. Recessing Depth (in): 6 <sup>11</sup> / <sub>16</sub> Light Distribution: Direct Weight (kg): 5.033 Weight (lbs): 11.07	Ceiling Thickness (in): 3/8 or 1/2 or 9/16
Light Distribution: Direct Weight (kg): 5.033 Weight (lbs): 11.07	Min. Recessing Depth (mm): 170
Weight (kg): 5.033 Weight (lbs): 11.07	Min. Recessing Depth (in): 6 11/16
Weight (lbs): 11.07	Light Distribution: Direct
	Weight (kg): 5.033
Installation Requirement: Ceiling Thickness: 10mm / 12mm / 15mm	Weight (lbs): 11.07
	Installation Requirement: Ceiling Thickness: 10mm / 12mm / 15mm

Fixture Finish: SSR / BKV / CWI / CRY / HAB / LAG / UFT / ITA / RUA / RUR / MIC / FTG / MYG / TWT / LOD / PUS / FRO / FUP / KIA / POP / BLS / SPG / MEY / GOH / GUM / CHC / COM / ABZ / JAG / OBR / MOS / ROR

Fixture Material: Aluminum

Diffuser: PMMA - Opal

Cut-out Measurements: 1248mm / 49 1/8" x 92mm / 3 5/8"
Upon Request: Unique Sizes Unique Ceiling Thickness

#### **ELECTRICAL**

Lamp Type: LED (Zhaga Standard)
Input Wattage (W): 20.2
Total Output Wattage (W): 16 / 12.8 (3500K)
Dimming: 0-10V Dimming / Phase Dimming (120Vac Only)
Driver Included: Yes

Driver Location: Integrated

Driver Type: Constant Current - 120 / 277Vac

Driver Class: Class 2

Input Voltage (V): 120 - 277

Constant Current (MA): 350 / 400 (3500K)

#### LED

Color Temperature (°K): 3000 / 3500 / 4000

Max. Delivered Lumen (lm): 1370 / 1421 / 1450

CRI: >90 CRI


Lamp Life (hrs): 50000

Upon Request: Special Color Temperature RGB-W Tunable White CRI (no minimum qty) price increase + longer lead time

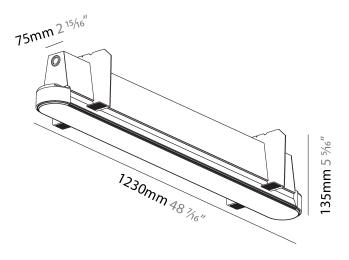
#### OPTICAL

#### **RATINGS AND CERTIFICATIONS**

Certified By: Certified for North American Standards





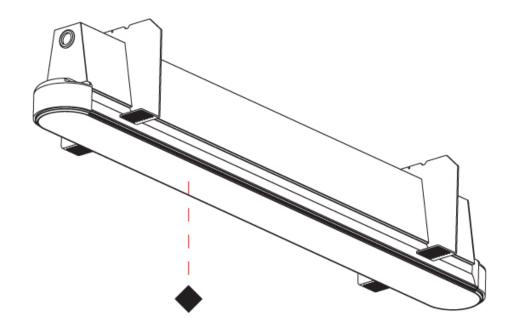






A35655-

PROJECT	
ТУРЕ	
SPECIFIER	
QUANTITY	
DATE	





# ZANEEN

# **GROOVE ROUND TRIMLESS**

A35656	-	-	-	-
base number	LED	Color	Finishes	Ceiling

1.To build a product code in our configurator select the specify button on the base model # product page

2. To build a manual product code on this datasheet choose from the options listed below in blue font and add the suffix to the base model #

#### **GENERAL**

Series: Groove	
Subseries: Groove Round	
Brand: Prolicht	
Division: Architectural	
Mounting Type: Trimless	
Mounting Location: Ceiling	
Subcategory: Profile	

Division: Architectural
Mounting Type: Trimless
Mounting Location: Ceiling
Subcategory: Profile
PHYSICAL
Shape: Oblong
Length (mm): 1510
Length (in): 59 1/16
Width (mm): 75
Width (in): 2 15/16
Height (mm): 135
Height (in): $5\frac{5}{16}$
Ceiling Thickness (mm): 10 / 12.5 / 15
Ceiling Thickness (in): 3/8 or 1/2 or 9/16
Min. Recessing Depth (mm): 170
Min. Recessing Depth (in): 6 11/16
Light Distribution: Direct
Weight (kg): 5.949
Weight (lbs): 13.09
Installation Requirement: Ceiling Thickness: 10mm / 12mm / 15mm
Diffuser: PMMA - Opal

 $\verb|MIC/FTG/MYG/TWT/LOD/PUS/FRO/FUP/KIA/POP/BLS/SPG/|$ MEY / GOH / GUM / CHC / COM / ABZ / JAG / OBR / MOS / ROR Fixture Material: Aluminum

Fixture Finish: SSR / BKV / CWI / CRY / HAB / LAG / UFT / ITA / RUA / RUR /

Input Voltage (V): 120 - 277

Lamp Type: LED (Zhaga Standard)

Cut-out Measurements: 1528mm / 60 3/16" x 92mm / 3 5/8" Upon Request: Unique Sizes Unique Ceiling Thickness

#### **ELECTRICAL**

Input Wattage (W): 25.3 Total Output Wattage (W): 20 / 16 (3500K) Dimming: 0-10V Dimming / Phase Dimming (120Vac Only) Driver Included: Yes Driver Location: Integrated Driver Type: Constant Current - 120 / 277Vac Driver Class: Class 2

Constant Current (MA): 350 / 500 (3500K)

Color Temperature (°K): 3000 / 3500 / 4000 Max. Delivered Lumen (lm): 1710 / 1774 / 1810 Lamp Life (hrs): 50000

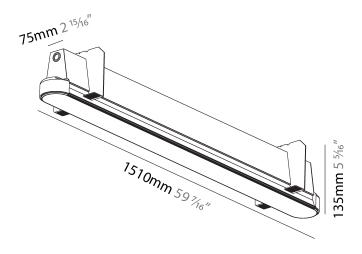
Upon Request: Special Color Temperature RGB-W Tunable White CRI (no minimum qty) price increase + longer lead time

# **RATINGS AND CERTIFICATIONS**

Certified By: Certified for North American Standards





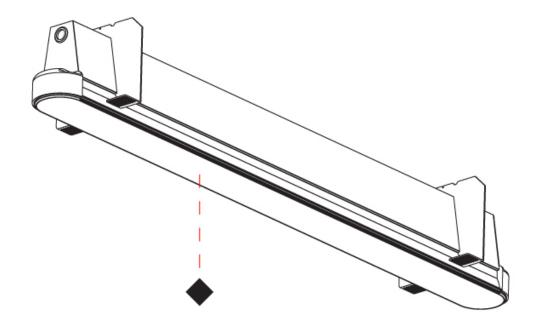






A35656-

PROJECT	
ТҮРЕ	
SPECIFIER	
QUANTITY	
DATE	





# ZANEEN

# **GROOVE ROUND TRIMLESS**

A35657	-		-	-
base number	LED	Color	Finishes	Ceiling
	Dimming	Temperature	(Diamond)	Thickness

1.To build a product code in our configurator select the specify button on the base model # product page

2. To build a manual product code on this datasheet choose from the options listed below in blue font and add the suffix to the base model #

#### **GENERAL**

Series: Groove	
Subseries: Groove Round	
Brand: Prolicht	
Division: Architectural	
Mounting Type: Trimless	
Mounting Location: Ceiling	
Subcategory: Profile	

Division: Architectural
Mounting Type: Trimless
Mounting Location: Ceiling
Subcategory: Profile
PHYSICAL
Shape: Oblong
Length (mm): 1790
Length (in): 70 $\frac{1}{2}$
Width (mm): 75
Width (in): 2 15/16
Height (mm): 135
Height (in): 5 1/16
Ceiling Thickness (mm): 10 / 12.5 / 15
Ceiling Thickness (in): 3/8 or 1/2 or 9/16
Min. Recessing Depth (mm): 170
Min. Recessing Depth (in): 6 11/16
Light Distribution: Direct
Weight (kg): 7.141
Weight (lbs): 15.71
Installation Requirement: Ceiling Thickness: 10mm / 12mm / 15mm

Diffuser: PMMA - Opal

MIC / FTG / MYG / TWT / LOD / PUS / FRO / FUP / KIA / POP / BLS / SPG / MEY / GOH / GUM / CHC / COM / ABZ / JAG / OBR / MOS / ROR Fixture Material: Aluminum

Fixture Finish: SSR / BKV / CWI / CRY / HAB / LAG / UFT / ITA / RUA / RUR /

Lamp Type: LED (Zhaga Standard)

Constant Current (MA): 350 / 600 (3500K)

minimum qty) price increase + longer lead time

Cut-out Measurements: 1808mm / 71 3/16" x 92mm / 3 5/8" Upon Request: Unique Sizes Unique Ceiling Thickness

#### **ELECTRICAL**

Input Wattage (W): 30.4 Total Output Wattage (W): 24 / 19.2 (3500K) Dimming: 0-10V Dimming / Phase Dimming (120Vac Only) Driver Included: Yes Driver Location: Integrated Driver Type: Constant Current - 120 / 277Vac Driver Class: Class 2 Input Voltage (V): 120 - 277

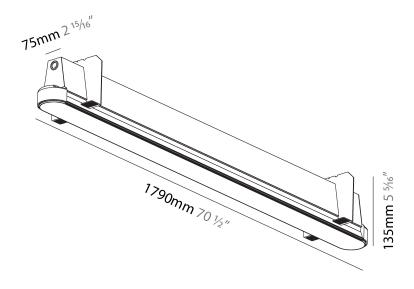
Color Temperature (°K): 3000 / 3500 / 4000 Max. Delivered Lumen (lm): 2050 / 2127 / 2170 CRI: >90 CRI Lamp Life (hrs): 50000 Upon Request: Special Color Temperature RGB-W Tunable White CRI (no

#### **RATINGS AND CERTIFICATIONS**

Certified By: Certified for North American Standards





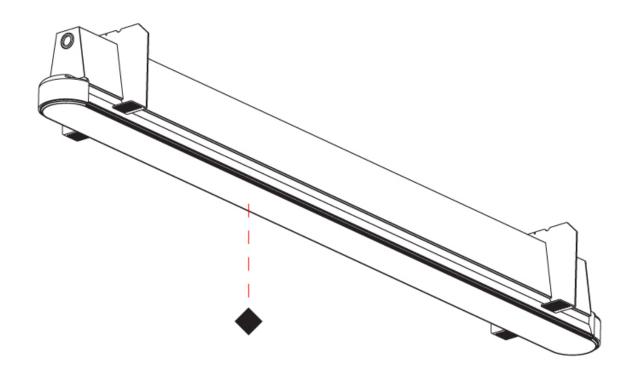






A35657-

PROJECT
TYPE
SPECIFIER
QUANTITY
DATE





# ZANEEN

# **GROOVE ROUND TRIMLESS**

A35658-	•		-	-
base number	LED Dimming	Color	Finishes	Ceiling Thickness

1.To build a product code in our configurator select the specify button on the base model # product page

2. To build a manual product code on this datasheet choose from the options listed below in blue font and add the suffix to the base model #

#### **GENERAL**

Series: Groove	
Subseries: Groove Round	
Brand: Prolicht	
Division: Architectural	
Mounting Type: Trimless	
Mounting Location: Ceiling	
Subcategory: Profile	

Division. Architecturat
Mounting Type: Trimless
Mounting Location: Ceiling
Subcategory: Profile
PHYSICAL
Shape: Oblong
Length (mm): 2070
Length (in): 81 ½
Width (mm): 75
Width (in): 2 15/16
Height (mm): 135
Height (in): $5\frac{5}{16}$
Ceiling Thickness (mm): 10 / 12.5 / 15
Ceiling Thickness (in): 3/8 or 1/2 or 9/16
Min. Recessing Depth (mm): 170
Min. Recessing Depth (in): 6 11/16
Light Distribution: Direct
Weight (kg): 15.71
Weight (lbs): 17.73
Installation Requirement: Ceiling Thickness: 10mm / 12mm / 15mm

Diffuser: PMMA - Opal

 $\verb|MIC/FTG/MYG/TWT/LOD/PUS/FRO/FUP/KIA/POP/BLS/SPG/|$ MEY / GOH / GUM / CHC / COM / ABZ / JAG / OBR / MOS / ROR Fixture Material: Aluminum

Fixture Finish: SSR / BKV / CWI / CRY / HAB / LAG / UFT / ITA / RUA / RUR /

Lamp Type: LED (Zhaga Standard)

Constant Current (MA): 350 / 700 (3500K)

Cut-out Measurements: 2088mm / 82 3/16" x 92mm / 3 5/8" Upon Request: Unique Sizes Unique Ceiling Thickness

#### **ELECTRICAL**

Input Wattage (W): 35.4 Total Output Wattage (W): 28 / 22.4 (3500K) Dimming: 0-10V Dimming / Phase Dimming (120Vac Only) Driver Included: Yes Driver Location: Integrated Driver Type: Constant Current - 120 / 277Vac Driver Class: Class 2 Input Voltage (V): 120 - 277

Color Temperature (°K): 3000 / 3500 / 4000 Max. Delivered Lumen (lm): 2400 / 2479 / 2530 CRI: >90 CRI Lamp Life (hrs): 50000 Upon Request: Special Color Temperature RGB-W Tunable White CRI (no minimum qty) price increase + longer lead time

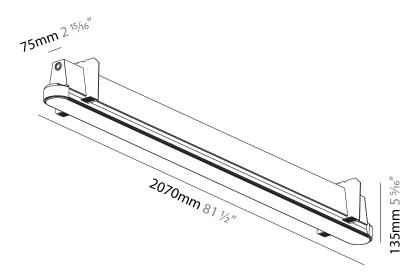
#### **RATINGS AND CERTIFICATIONS**

Certified By: Certified for North American Standards

IP rating: IP20







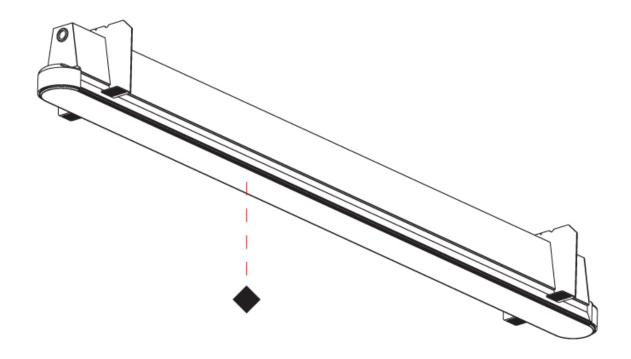


Page 9/13



A35658-

PROJECT	
ТҮРЕ	_
SPECIFIER	_
QUANTITY	_
DATE	_







### **A3GRR-TRI-SYS**

base number

1.To build a product code in our configurator select the s	specify button or
the base model # product page	

2. To build a manual product code on this datasheet choose from the options listed below in blue font and add the suffix to the base model #

#### GENERAL

GENERAL
Series: Groove
Subseries: Groove Round
Brand: Prolicht
Division: Architectural
Mounting Type: Trimless
Mounting Location: Ceiling
Subcategory: Profile

#### PHYSICAL

Length (mm): Custom length Length (in): Custom length

Fixture Finish: SSR / BKV / CWI / CRY / HAB / LAG / UFT / ITA / RUA / RUR / MIC / FTG / MYG / TWT / LOD / PUS / FRO / FUP / KIA / POP / BLS / SPG / MEY / GOH / GUM / CHC / COM / ABZ / JAG / OBR / MOS / ROR

Upon Request: Unique Ceiling Thickness

#### **ELECTRICAL**

Lamp Type: LED (Zhaga Standard)

Dimming: 0-10V Dimming / Phase Dimming (120Vac Only)

Driver Included: Yes

Driver Location: Integrated

Driver Type: Constant Current - 120 / 277Vac

Driver Class: Class 2

Input Voltage (V): 120 - 277

Constant Current (MA): 350 / 100-125 / 350

### LED

CRI: >90 CRI

Lamp Life (hrs): 50000

Upon Request: Special Color Temperature RGB-W Tunable White CRI (no minimum qty) price increase + longer lead time

### OPTICAL

#### **RATINGS AND CERTIFICATIONS**

Certified By: Certified for North American Standards









# **GROOVE**

PROJECT		
TYPE		
SPECIFIER		
QUANTITY		
DATE		

#### **Fixture Finish**



Digital: Not all screens are calibrated the same, and therefore, colors will appear differently betwee Physical: When texture is involved, there will be variations in color, character and tone within a pro



and between product families.



# **GROOVE**

-	PROJECT
-	TYPE
	SPECIFIER
(	QUANTITY
Ī	DATE
_	

# **LEGEND**

100				-	1 1 1 5 1 1 1 1 1 1 1 1 1 1 1 1 1 1 1 1
<u></u>	floor-mounted	¥	pivotable	⊛	special LED (upon request) RGB, RGBW, tunable, gold+, meat+, art+, fashion+
7	wall and ceiling: recessed and surface mounted	C	rotating	0	warm dim / natural dimming LED
$\uparrow$	ceiling-mounted and wall-mounted	Œ	illuminate tilted	0	rechargeable battery powered
$\rightarrow$	wall-mounted	I	color of suspension cable	in the second	fixture with natural vivid LED (upon request)
Y	omni-directional light distribution	1	length of suspension cable	CRI	color rendering index
À	direct light distribution	Δ	reflector degree selection	<b>℃</b>	color temperature
X	direct/indirect light distribution	s s	super spot	LM	lumen (luminous flux)
M	indirect light distribution	*	lens	₩	efficacy (lumens per watt)
	asymmetric light distribution	$\otimes$	lens pack	UGR	Unified Glare Rating (UGR) range from 5-40
$\overline{\Lambda}$	aura light distribution	0	shine ring	*	marine grade (AISI 316 stainless steel)
R	round wall or ceiling cut-out	0	integrated shine ring with diffuser	30	walk on
ZŢ	square wall or ceiling cut-out		free individual colors 01-29	<b>②</b>	drive on
4	the supplied jig specifies the cutout dimensions	Ĉ	individual colors: 00 (free of charge), 01-25 (extra charge)	DSC	Dark Sky Compliance
<b>□</b> ←,+	minimum distance (meters) lamp - object	<b>♦</b>	luminaire part to be colored (F1)	Ġ	Americans with Disabilities Act (less than 4" off the wall located between 27"-84" from floor)
$\pm$	recessed depth		luminaire part to be colored (F2)		lamp protected against explosion
<u></u>	ceiling thickness in mm		luminaire part to be colored (F3)	4	blown glass using traditional methods by master glass blower
1	ceiling thickness selection		luminaire part to be colored (F4)	<b>●</b> ®	acoustic material
	dimmable DP (phase), DV (0-10V), DD (dali), DS (step-dim)	•	luminaire part to be colored (F5)		protection class I, protection insulation
	included or excluded LED driver/transformer/ control gear	•	color of 3-circuit adaptor		protection class II, protection insulation
み	separately switchable	$\odot$	indirect diffuser		ETL Certified to UL and CSA Standards
<b>•</b>	sensor	0	direct diffuser	շ <b>(</b> Մ) սո	UL Certified to UL and CSA Standards
	remote control	1	ball-proof (upon request)	<b>(II</b> )	CSA Certified to UL and CSA Standards
9	available upon request	O	accessory	<b>Z</b>	Certified for North American Standards

# **IP RATING**

IP20	protected against ingress of solid bodies greater than 12.5mm (finger)
IP33	protected against ingress of solid bodies greater than 2.5mm protected against sprays of water up to 60 degrees from the vertical (rain)
IP40	protected against ingress of solid bodies greater than 1mm (wire) no protection against the ingress of moisture
IP43	protected against ingress of solid bodies greater than 1mm (wire) protected against sprays of water up to 60 degrees from the vertical (rain)
IP44	protected against ingress of solid bodies greater than 1mm (wire) protected against water splashed from all directions
IP54	protected against limited ingress of dust (wet rooms/covered outdoor areas) protected against water splashed from all directions
IP65	protected against ingress of dust protected against jets of water
IP66	protected against ingress of dust protected against powerful jets of water or heavy seas
IP67	protected against ingress of dust protected against immersion of water between 15cm - 1m for 30 minutes
IP68	protected against ingress of dust protected against immersion of water under pressure for long periods

# **IK RATING**

100000	281994000 PA-24598000 DEVENOUS PARTIES O
IK02	protected against 0.2 joules impact (equivalent to 0.25kg mass dropped from 80mm above the surface)
<b>ІКОЗ</b>	protected against 0.35 joules impact (equivalent to 0.25kg mass dropped from 140mm above the surface)
IK04	protected against 0.5 joules impact (equivalent to 0.25kg mass dropped from 200mm above the surface)
IK05	protected against 0.7 joules impact (equivalent to 0.25kg mass dropped from 280mm above the surface)
1K06	protected against 1 joules impact (equivalent to 0.25kg mass dropped from 400mm above the surface)
IK07	protected against 2 joules impact (equivalent to 0.5kg mass dropped from 400mm above the surface)
IK08	protected against 5 joules impact (equivalent to 1.7kg mass dropped from 300mm above the surface)
IK09	protected against 10 joules impact (equivalent to 5.0kg mass dropped from 200mm above the surface)

protected against 20 joules impact (equivalent to 5.0kg mass dropped from 400mm above the surface)

protected against 0.14 joules impact (equivalent to 0.25kg mass dropped from 56mm above the surface)